# DRAGON SEAL WP → LOCKING PROCEDURE

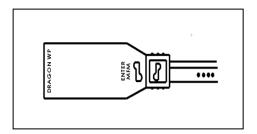


Diagram A

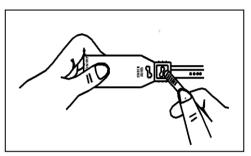
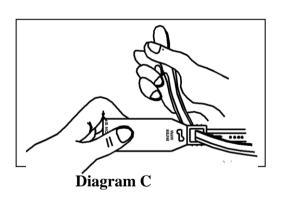


Diagram B



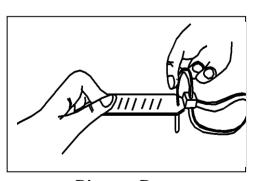


Diagram D

## STEP 1

Make sure the seal flap being placed with the rear side facing the user, as shown in Diagram A.

## STEP 2

Hold the seal flap using one hand and with the other, insert the strip at the entry hole, as shown in Diagram B.

### STEP 3

After inserting, pull the strip tight till the maximum and ensure there is no gap left after sealing, as shown in Diagram C

### STEP 4

Then, slot the extra tail in the hole placed on the flap, as shown in Diagram D

MEGA FORTRIS Page 1